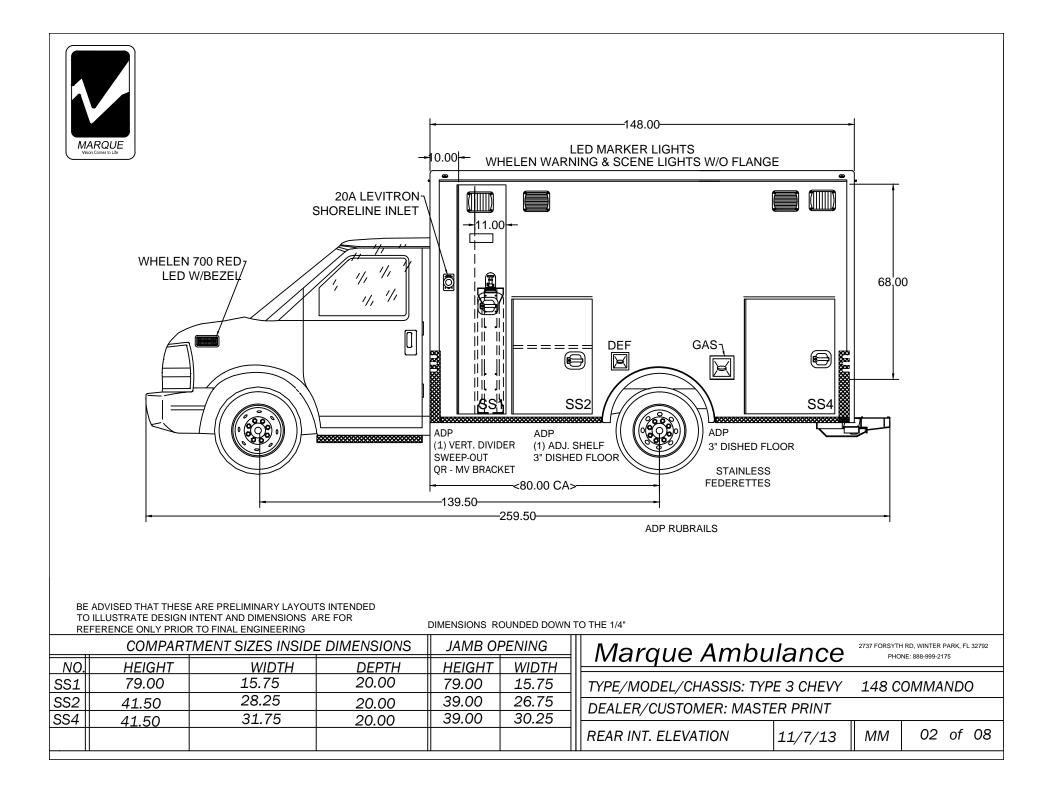
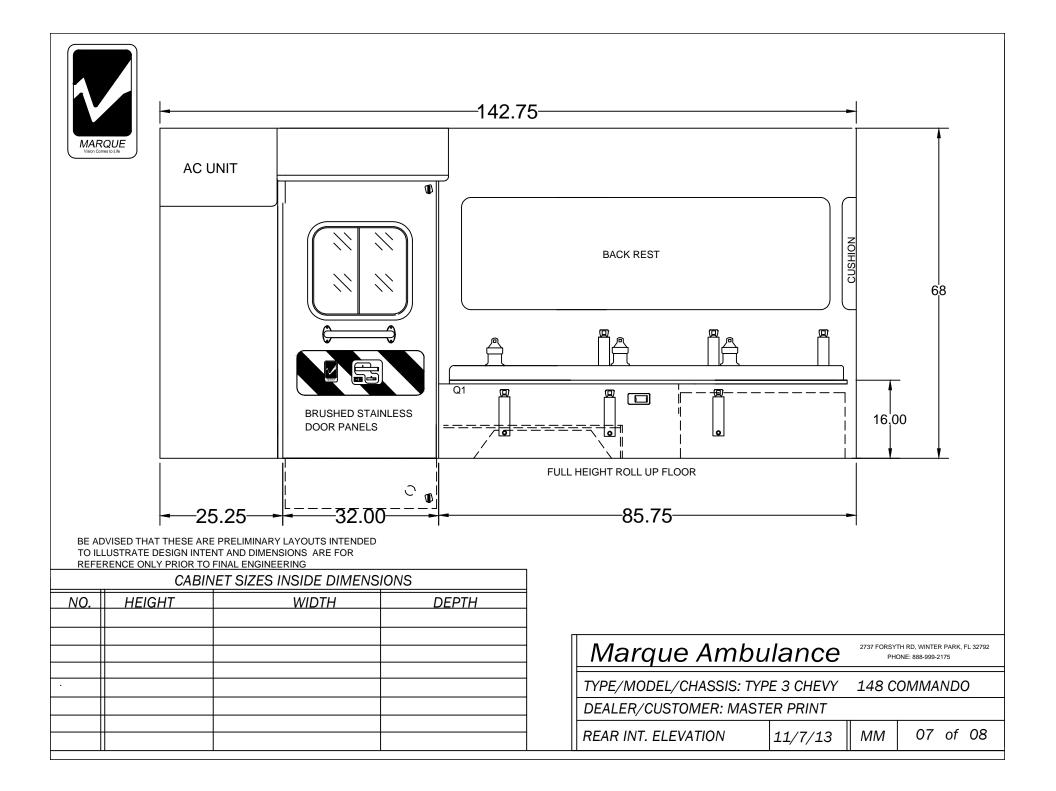
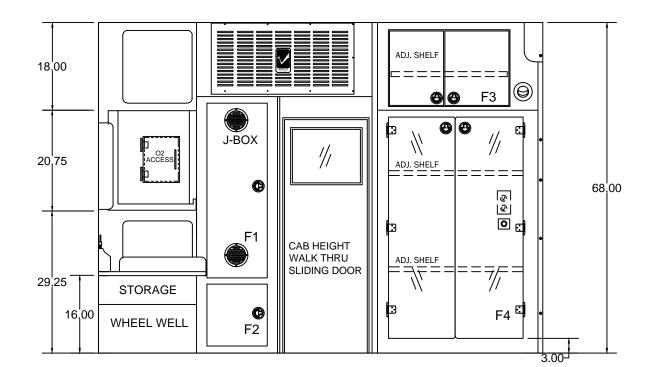


COMPARTMENT SIZES INSIDE DIMENSIONS			JAMB OPENING		Margue Ambulance		2737 FORSYTH RD, WINTER PARK, FL 32792 PHONE: 888-999-2175		
NO.	HEIGHT	WIDTH	DEPTH	HEIGHT	WIDTH				
CS5	24.00	33.00	20.00	23.00	32.25	TYPE/MODEL/CHASSIS: TYP	PE 3 CHEVY	148 C	OMMANDO
CS7	-	-	-	45.00	20.50	DEALER/CUSTOMER: MASTER PRINT			
CS8	13.00	22.00	20.00	13.00	20.50				
						REAR INT. ELEVATION	11/7/13	MM	03 of 08
						11			







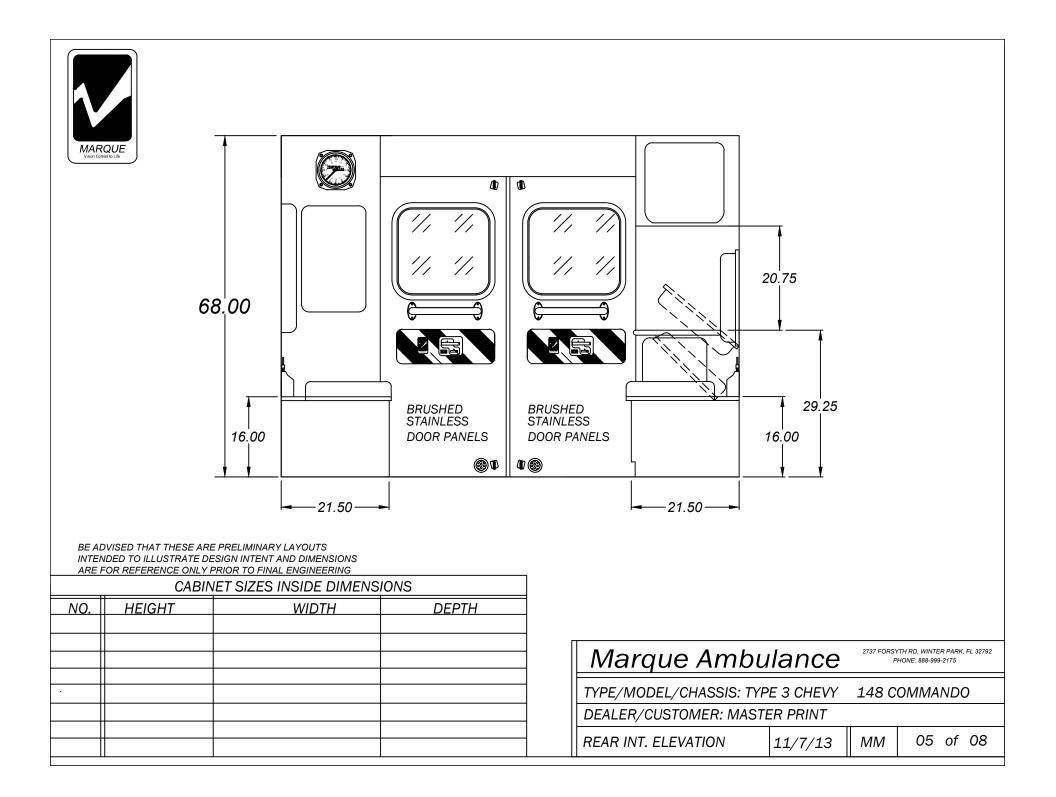


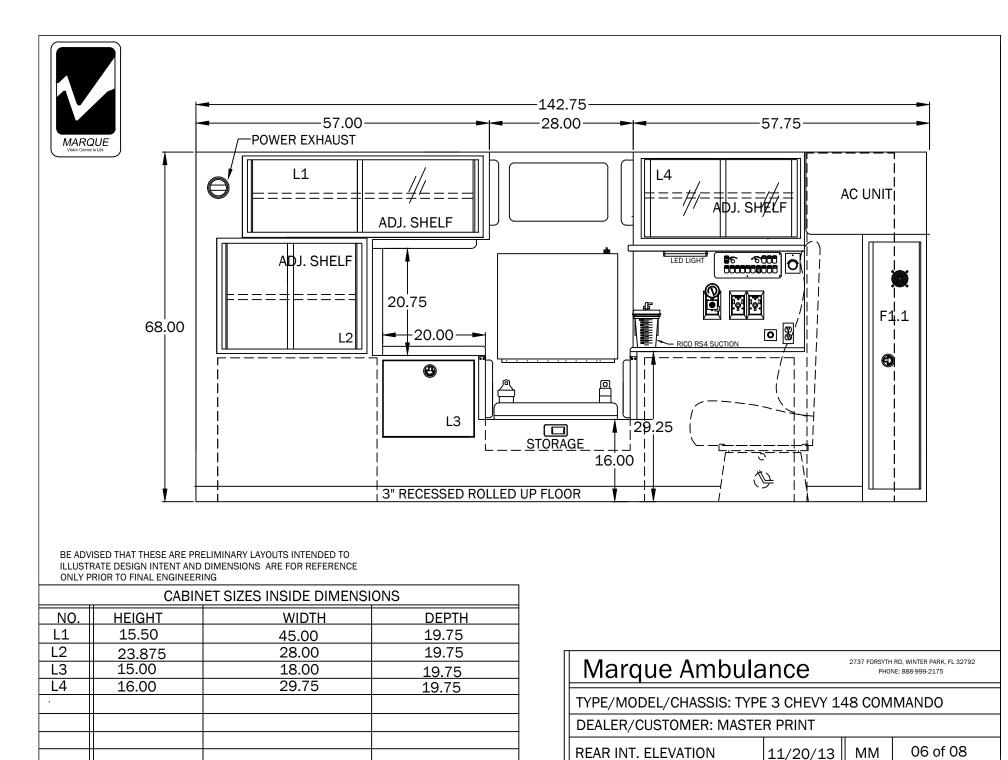
BE ADVISED THAT THESE ARE PRELIMINARY LAYOUTS INTENDED TO ILLUSTRATE DESIGN INTENT AND DIMENSIONS ARE FOR REFERENCE ONLY PRIOR TO FINAL ENGINEERING

	CABINET SIZES INSIDE DIMENSIONS									
NO.	HEIGHT	WIDTH	DEPTH							
F1	36.75	13.00	12.00							
F2	13.50	13.00	12.00							
F3	16.50	32.25	23.25							
F4	46.25	32.25	23.25							

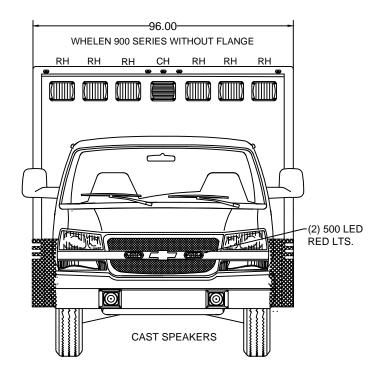
DIMENSIONS ARE ROUNDED DOWN TO THE CLOSEST 1/4 INCH

MARQUE AMBULANCE 2737 FORSYTH RD, WINTER PARK, FL 32792 PHONE: 888-999-2175					
TYPE/MODEL/CHASSIS: TYPE 3 CHEVY 148 COMMANDO					
DEALER/CUSTOMER: MASTER PRINT					
FRONT INT. ELEVATION	12-02-13	ММ	04 OF 08		









-96.00-LED MARKER LIGHTS WHELEN WARNING AND SCENE LIGHTS RH AH RH -8 <u> (||||)</u> POWER VENT 6 11 11 1/ 1/ DARK DARK TINT 1/ tint 🅢 68,00 0 60 🖨 æ 0 Ð 107 8008 25.50 ·25.50 WHELEN 600 LED STOP TAIL WHELEN 600 LED AMBER ARROW MARQUE MARQUE 16,75 WHELEN 600 HALOGEN BACKUP Marque Ambulance 2737 FORSYTH RD, WINTER PARK, FL 32792 PHONE: 888-999-2175 TYPE/MODEL/CHASSIS: TYPE 3 CHEVY 148 COMMANDO DEALER/CUSTOMER: MASTER PRINT

11/7/13

MM

REAR INT. ELEVATION

01 of 08

BE ADVISED THAT THESE ARE PRELIMINARY LAYOUTS INTENDED TO ILLUSTRATE DESIGN INTENT AND DIMENSIONS ARE FOR REFERENCE ONLY PRIOR TO FINAL ENGINEERING

